

Technical Data Sheet

1.8mm Round Subminiature Infrared LED

IR42-21C

Features

- Compatible with infrared and vapor phase reflow solder process.
- Low forward voltage
- Good spectral matching to Si photodetector
- Pb free



Descriptions

- IR42-21C is an infrared emitting diode in miniature SMD package which is molded in a water clear plastic with spherical top view lens.
- The device is spectrally matched with silicon photodiode and phototransistor.

Applications

- PCB mounted infrared sensor
- Infrared emitting for miniature light barrier
- Floppy disk drive
- Optoelectronic switch
- Smoke detector

Device Selection Guide

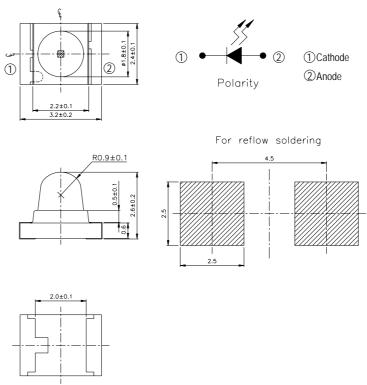
| LED Part No. | Chip Material | Lens Color | |
|--------------|------------------|-------------|--|
| IR | GaAlAs | Water clear | |

Everlight Electronics Co., Ltd. http://www.everlight.com Rev 2.1 Page: 1 of 9

Device No: DIR-042-099 Prepared date: 07-21-2004 Prepared by: Jaine Tsai



Package Dimensions



Notes: 1.All dimensions are in millimeters

2.Tolerances unless dimensions ±0.1mm

Absolute Maximum Ratings (Ta=25 $^{\circ}$ C)

| Parameter | Symbol | Rating | Units |
|--------------------------------|--------------------|-----------|------------------------|
| Continuous Forward Current | I_{F} | 65 | mA |
| Peak Forward Current | I_{FP} | 1.0 | A |
| Reverse Voltage | V_R | 5 | V |
| Operating Temperature | T_{opr} | -40 ~ +85 | $^{\circ}\!\mathbb{C}$ |
| Storage Temperature | T_{stg} | -40 ~ +85 | $^{\circ}\!\mathbb{C}$ |
| Soldering Temperature | T_{sol} | 260 | $^{\circ}\!\mathbb{C}$ |
| Power Dissipation at(or below) | P_d | 130 | mW |
| 25° € Free Air Temperature | | | |

Notes: *1: I_{FP} Conditions--Pulse Width \leq 100 μ s and Duty \leq 1%.

*2:Soldering time ≤ 5 seconds.

Everlight Electronics Co., Ltd. http://www.everlight.com Rev 2.1 Page: 2 of 9

Device No: DIR-042-099 Prepared date: 07-21-2004 Prepared by: Jaine Tsai



Electro-Optical Characteristics (Ta=25°C)

| Parameter | Symbol | Condition | Min. | Typ. | Max. | Units | |
|-----------------------|------------------|---|------|------|------|--------|--|
| | | I _F =20mA | 1.0 | 3.0 | | | |
| Radiant Intensity | Ee | $I_F = 100 mA$ Pulse Width $\leq 100 \mu$ s ,Duty $\leq 1\%$ | | 14 | | mW /sr | |
| Peak Wavelength | λр | I _F =20mA | | 940 | | nm | |
| Spectral Bandwidth | Δλ | I _F =20mA | | 45 | | nm | |
| | V_{F} | I _F =20mA | | 1.2 | 1.5 | V | |
| Forward Voltage | | . $I_F = 100 \text{mA}$ Pulse Width $\leq 100~\mu\text{ s}$,Duty $\leq 1\%$ | | 1.4 | 1.8 | | |
| Reverse Current | I_R | V _R =5V | | | 10 | μΑ | |
| View Angle | 2 θ 1/2 | I _F =20mA | | 30 | | deg | |

Everlight Electronics Co., Ltd. http://www.everlight.com Rev 2.1 Page: 3 of 9

Device No: DIR-042-099 Prepared date: 07-21-2004 Prepared by: Jaine Tsai



Typical Electro-Optical Characteristics Curves

Fig.1 Forward Current vs.

Ambient Temperature

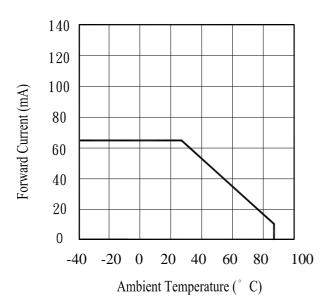


Fig.2 Spectral Distribution

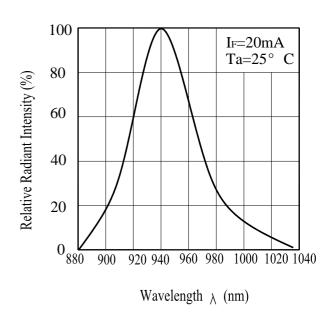


Fig.3 Peak Emission Wavelength
Ambient Temperature

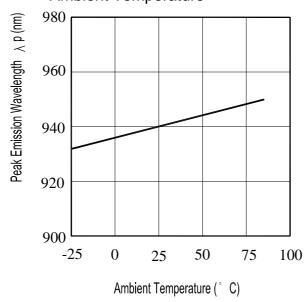
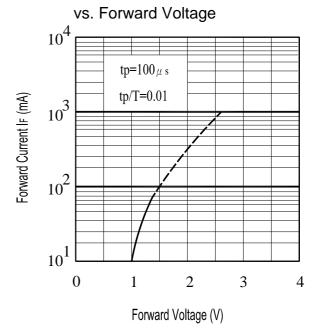


Fig.4 Forward Current



Everlight Electronics Co., Ltd. http://www.everlight.com Rev 2.1 Page: 4 of 9

Device No: DIR-042-099 Prepared date: 07-21-2004 Prepared by: Jaine Tsai



<u>IR42-21C</u>

Typical Electro-Optical Characteristics Curves

Fig.5 Relative Intensity vs.



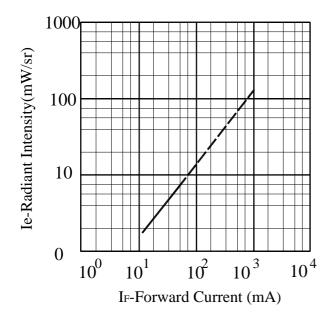


Fig.6 Relative Radiant Intensity vs.

Angular Displacement

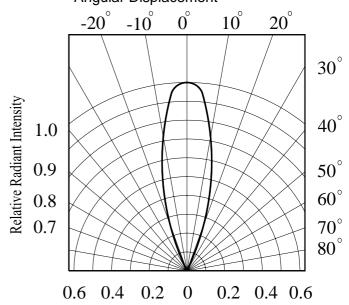


Fig.7 Relative Intensity vs.

Ambient Temperature(°C)

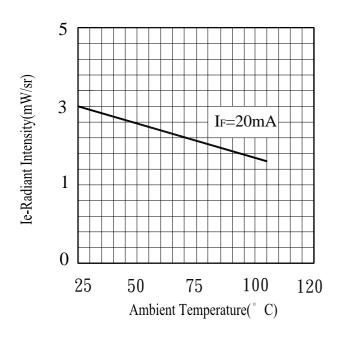
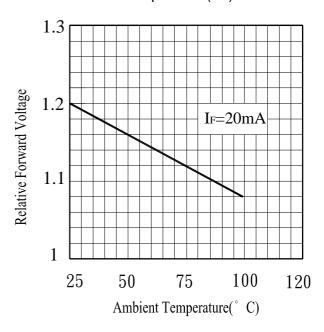


Fig.8 Forward Current vs.

Ambient Temperature(°C)

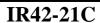


Everlight Electronics Co., Ltd. Device No: DIR-042-099

http:\\www.everlight.com Prepared date: 07-21-2004 Rev 2.1

Page: 5 of 9

Prepared by : Jaine Tsai





Precautions For Use

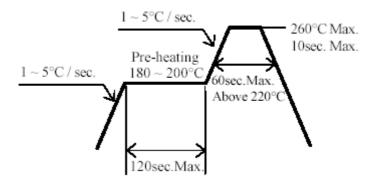
1. Over-current-proof

Customer must apply resistors for protection, otherwise slight voltage shift will cause big current change (Burn out will happen).

- 2. Storage
 - 2.1 Do not open moisture proof bag before the products are ready to use.
- 2.2 Before opening the package, the LEDs should be kept at 30°C or less and 90%RH or less.
- 2.3 The LEDs should be used within a year.
- 2.4 After opening the package, the LEDs should be kept at 30° C or less and 70%RH or less.
- 2.5 The LEDs should be used within 168 hours (7 days) after opening the package.
- 2.6 If the moisture absorbent material (silica gel) has faded away or the LEDs have exceeded the storage time, baking treatment should be performed using the following conditions.

Baking treatment : $60\pm5^{\circ}$ C for 24 hours.

- 3. Soldering Condition
- 3.1 Pb-free solder temperature profile



- 3.2 Reflow soldering should not be done more than two times.
- 3.3 When soldering, do not put stress on the LEDs during heating.
- 3.4 After soldering, do not warp the circuit board.

Everlight Electronics Co., Ltd. http:\\www.everlight.com Rev 2.1 Page: 6 of 9 Device No: DIR-042-099 Prepared date: 07-21-2004 Prepared by : Jaine Tsai

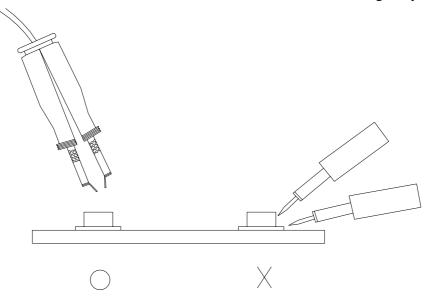


4. Soldering Iron

Each terminal is to go to the tip of soldering iron temperature less than 280° C for 3 seconds within once in less than the soldering iron capacity 25W. Leave two seconds and more intervals, and do soldering of each terminal. Be careful because the damage of the product is often started at the time of the hand solder.

5.Repairing

Repair should not be done after the LEDs have been soldered. When repairing is unavoidable, a double-head soldering iron should be used (as below figure). It should be confirmed beforehand whether the characteristics of the LEDs will or will not be damaged by repairing.



Everlight Electronics Co., Ltd. http://www.everlight.com Rev 2.1 Page: 7 of 9

Device No: DIR-042-099 Prepared date: 07-21-2004 Prepared by: Jaine Tsai



<u>IR42-21C</u>

Reliability Test Item And Condition

The reliability of products shall be satisfied with items listed below.

Confidence level: 90%

LTPD: 10%

| NO. | Item | Test Conditions | Test Hours/ | Sample | Failure | Ac/Re |
|-----|-------------------|--------------------------|-------------|--------|------------------------|-------|
| | | | Cycles | Sizes | Judgement | |
| | | | | | Criteria | |
| 1 | REFLOW Soldering | TEMP. : 260°C±5°C | 6Mins | 22pcs | | 0/1 |
| | | 5secs | | | $I_R \ge U \times 2$ | |
| 2 | Temperature Cycle | $H:+100^{\circ}C$ 15mins | 50Cycles | 22pcs | Ee≦Lx0.8 | 0/1 |
| | | 5mins | | | $V_F \ge U \times 1.2$ | |
| | | L: -40°C | | | | |
| 3 | Thermal Shock | H :+100°C ▲ 5mins | 50Cycles | 22pcs | U: Upper | 0/1 |
| | | ▼ 10secs | - | _ | Specification | |
| | | L :-10°C 5mins | | | Limit | |
| 4 | High Temperature | TEMP. ∶ +100°C | 1000hrs | 22pcs | L: Lower | 0/1 |
| | Storage | | | _ | Specification | |
| 5 | Low Temperature | TEMP. : -40°C | 1000hrs | 22pcs | Limit | 0/1 |
| | Storage | | | | | |
| 6 | DC Operating Life | I _F =20mA | 1000hrs | 22pcs | | 0/1 |
| 7 | High Temperature/ | 85°C / 85% R.H | 1000hrs | 22pcs | | 0/1 |
| | High Humidity | | | | | |

Everlight Electronics Co., Ltd. $http: \hspace{-0.05cm} \backslash www.everlight.com$ Rev 2.1 Page: 8 of 9 Device No: DIR-042-099 Prepared date: 07-21-2004

Prepared by : Jaine Tsai



IR42-210

Packing Quantity Specification

- 1.1000PCS/1Bag , 20Bags/1Box
- 2.10Boxes/1Carton

Label Form Specification



CPN: Customer's Production Number

P/N: Production Number QTY: Packing Quantity

CAT: Ranks

HUE: Peak Wavelength

REF: Reference

LOT No: Lot Number

MADE IN TAIWAN: Production Place

Notes

- 1. Above specification may be changed without notice. EVERLIGHT will reserve authority on material change for above specification.
- 2. When using this product, please observe the absolute maximum ratings and the instructions for using outlined in these specification sheets. EVERLIGHT assumes no responsibility for any damage resulting from use of the product which does not comply with the absolute maximum ratings and the instructions included in these specification sheets.
- 3. These specification sheets include materials protected under copyright of EVERLIGHT corporation. Please don't reproduce or cause anyone to reproduce them without EVERLIGHT's consent.

EVERLIGHT ELECTRONICS CO., LTD.

Office: No 25, Lane 76, Sec 3, Chung Yang Rd, Tucheng, Taipei 236, Taiwan, R.O.C

Tel: 886-2-2267-2000, 2267-9936

Fax: 886-2267-6244, 2267-6189, 2267-6306

http:\\www.everlight.com

Everlight Electronics Co., Ltd. http:\\www.everlight.com Rev 2.1 Page: 9 of 9

Device No: DIR-042-099 Prepared date: 07-21-2004 Prepared by : Jaine Tsai